

Linhof

precision trinads

PHOTO MOVIE TELEVISION





Any LINHOF Tripod gives you world-famous Precision

More than 70 years experience in manufacturing large and medium format cameras are the basis on which LINHOF Precision Tripods are designed and built. Unsurpassed quality, top performance and lasting value is the result. Professional photographers can make full use of their high-class precision cameras only when they employ tripods of equivalent quality. Only the best will be good enough!

LINHOF offers today the largest and most complete range of tripods and accessories available for every conceivable

FIRST PICTURE

The enormous depth of field made it possible to show the cyclist in the distance with utmost sharpness — owing to the camera adjustments which require a LINHOF Precision Tripod.

Grand Prix and Gold Medal were awarded to Linhof for the excellent styling and technical perfection of the Linhof equipment.

assignment. Cameramen and professional photographers find exactly the tripod they require and the tripod head or special accessory they might want.

The name LINHOF stands for quality and is well-known among professionals all over the world. On the following pages you will find a detailed description of our professional tripod models and all available accessories.

With it come detailed suggestions how to complete an existing Studio equipment. Any studio will find its full perfection however with the new LINHOF GIGANT STUDIO STAND which deprives even heaviest cameras from their weight in operation and works smoothly from 8 inches up to 9 feet.


Without a LINHOF Tripod these 3 pictures would not have become a reality:

SECOND PICTURE

Advertising and illustrative photography often require special effects of perspective. Exaggerated perspective always requires an adjustable camera and a LINHOF precision tripod.

THIRD PICTURE

No longer converging lines on wrong perspectives in architecture. They can be easily corrected with an adjustable camera and a LINHOF precision tripod.





PRECISION TILTOP



HEAVY-DUTY DELUXE



SMALL LEVELLING





AMATEUR PANHEAD 1 lb 5 ozs

BALL HEAD HEAD 15 ozs. 1 lb 15 ozs. 6 ozs.

Valuable information about medium and large-format photography is obtained from the magazines and technical books published by the Verlag Großbild-Technik GmbH, Munich 25, Please, ask for literature



LIGHT-WEIGHT PRO TRIPOD

This type of tripod is a striking example of the light-weight "heavy-duty" tripod: Light, because its actual weight is surprisingly low and because due to its outstanding construction it offers maximum handling ease. - Heavy-duty. because due to its stability, easy operation and rigidity it is equivalent to any heavy tripod.

The tripod legs in two sections can be locked in any position with the new rapid clamp locks. This is very useful when the tripod must be adapted to uneven ground. Umbrella-like struts and accessories are the same as for the DeLuxe Studio Tripod.

40 in. Full height (without tripod head) Full height with sliding center post 60 in. Full height with gegred center post 67 in. 24 in.

Weiaht: 4 lbs. 8 ozs. Tripod Case 5 LS 654 (for tripod with sliding center post and

Tripod Case5 LS 653(for tripod with geared center post and



SMALL 5 LS 620 GEARED CENTER POST It-offers larger extension of the Light-Weight Pro Tripod and can easily be adjusted and locked in any desired position.



The Light-Weight Pro Tripod is turned into a very practical Projector Table, if combined with the 16 x 11 in. accessory platform.

Light-Weight Pro Tripod, folded, for convenient picture-taking near to the ground.






PROFESSIONAL PANHEAD

WITH LEVELLING BASE

3 lbs





PRECISION PANHEAD
1 lb 3 ozs.



PANORAMA-TILT MOUNT

Make full use of the LINHOF system! Most convenient and practical accessories are available to widen the field of application of your LINHOF Precision Tripod.

With the SLIDING
CENTER POST
the DeLuxe Studio Tripod
reaches a maximum
height of more than
7 feet. When mounted
from below, picture-taking near to the ground
is possible.

DELUXE STUDIO TRIPOD

5 LS 606

The extension of the tripod legs is arrested by a sleeve on each of the three-part tripod legs. Its maximum extension exceeds even that of the Light-Weight Pro Tripod. The Cellon covering protects the metal and ensures comfortable handling of the tripod, even in cold weather. The sliding center post can be replaced by a geared center post. The rigid umbrella-like struts permit a quick change of position without having to fear an alteration in the angle of the leg spread. Depending on the ground surface conditions, the rubber feet or metal tips on the tripod leas may be used

legs may be used.	
 Full height (without tripod head) 	62 in.
 Full height with sliding center post 	80 in.
 Full height with geared center post 	89 in.
 Height of the tripod, folded 	23 in.
Weight: 5 lbs. 7 ozs.	

Tripod Case 5 LS 654(for tripod with sliding center post and 3-Way Pan/Tilt Head)
Tripod Case 5 LS 653(for tripod with geared center post and 3-Way Pan/Tilt Head.


Accessories: Light-Weight Folding Dolly, small Geared Center Post, Stereo Slide, Outrigger Plate, 16 x 11 in. Projector Table.



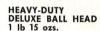
It takes a Precision
Tripod to carry a Precision camera!
This is the only way
to fully exploit the capacity of your precision camera and high
grade lens.



Suited for:
TECHNIKA 2¹/₄ x 3¹/₄ in.
COLOR 2¹/₆ x 3¹/₄ in.
TECHNIKA 4 x 5 in.
COLOR 4 x 5 in.
TECHNIKA PRESS
2¹/₄ x 3¹/₄ in.
and similar cameras of the same negative format, for 8 mm and 16 mm movie cameras, for 35 mm cameras with telephoto lenses, or heavy accessories.









DELUXE PROFESSIONAL PANHEAD

5 15 667

Medium and large format cameras, accessories and tripods make the LINHOF line the most complete and versatile system in the world.

15 649

DE LUXE

TWIN SHANK PRO TRIPOD

515 605

This type of tripods are sturdy and fully vibration-free whether it be metal or wooden design. They can be utilized for very heavy cameras up to a negative format of 5 x 7 in, and are available either with normal top plate or with accessory geared center post. An adjustable safety chain prevents slipping of the legs on polished floor. The modern eccentric locking lever permits the secure and quick clamping of any desired elevation. An extreme height can be reached with the extension column in addition to the geared center post. In connection with the DeLuxe Geared Dolly this tripod can be utilized for the most varied purposes. The attachable large projector platform makes it an indispensable accessory for the projection of films and slides. Measurements and weight as well as accessories are listed on the opposite page.



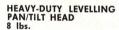
EXTENSION COLUMN

5 LS 622 It can be connected either with the tripod head mounting directly or with the large geared center post. The ampleproportioned diameter of the steel tube guarantes absolute stability. 8 lbs.



Extending and locking of the legs is quickly and conveniently done with the new eccentric locking lever.







KARDAN COLOR PAN/TILT HEAD 4 lbs. 7 ozs

Each LINHOF Precision Tripod combines the utmost sturdiness with the optimum ease of operation.



LARGE 5 LS 621
GEARED CENTER POST
With it very heavy
cameras can be raised
or lowered into the required working position
without difficulty. Besides, it adds considerably to the height.
8 lbs.

DE LUXE
TWIN SHANK CINE TRIPOD

TWIN SHANK CINE TRIPOD 5 LS 608
The Twin Shank Tripods are available in two designs: With the twin shanks of solid wood as well as in metal, the twin shanks being made of aluminum tube with a durable Cellon covering.

Full height (without tripod head)
 60 in.

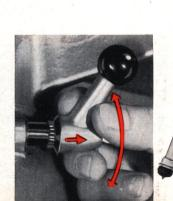
Full height with geared center post 87 in.

Full height with geared center post and extension column
 Height of the tripod, folded
 37 in.

Twin Shank Pro Tripod, Weight 12 lbs.
Tripod Case 5 LS 655 (for tripod with Levelling Head)
Twin Shank Cine Tripod, Weight 14 lbs.
Tripod Case 5 LS 655 (for tripod with Levelling Head)
Tripod Case 5 LS 656 (for tripod withLevelling Head and aeared center post).

Accessories: DeLuxe Geared Dolly, large Geared Center Post, 24 in. Extension Column, Right-Angle Attachment, Stereo Slide, Outrigger Plate, 12 x 18 in. and 14 x 36 in. Projector Table.

Eccentric locking of the mounting ring for tripod head, geared center post or the extension column. The spring-loaded lever can be pulled out and moved around any obstacle to bring it into the most convenient working position.









HEAVY-DUTY LEVELLING PAN/TILT HEAD 8 lbs.



KARDAN COLOR PAN/TIL1 12 lbs 14 ozs

Heavy-duty professional tripods with metal or wooden shanks and the studio stands are the result of 70 years experience in their application to practical photography.



LARGE GEARED CENTER POST 8 lbs. 5 LS 621

HEAVY-DUTY CINE TRIPOD The Heavy-Duty Cine Tripod with wooden twin shanks was constructed in addition to the metal design in keeping up with the traditional demand of professional cameramen. Together with the DeLuxe Geared Dolly it offers maximum movability to the cameraman and photographer. The large geared center post and the extension column, as special accessories, permit further elevation. The weight of the Heavy-Duty Cine Tripod is surprisingly low considering its extraordinarily solid construction. When folded it can be carried

59 in.

86 in.

ground comfortably. Full height (without tripod

Full height with gegred cen-

ter post Full height with gegred cen-

ter post and extension column 110 in. Height of the tripod, folded

Weight: 17 lbs. Tripod Case 5 LS 676 (for tripod with Heavy-Duty Levelling Pan/Tilt Head) Tripod Case 5 LS 656

(for tripod with geared center post and Heavy-Duty Levelling Pan/Tilt Head) Accessories: DeLuxe Geared Dolly, 24 in. Extension Column, Right-Angle Attachment, Stereo Slide, Outrigger Plate 12 x 18 in. and 14 x 36 in. Projec-

tor Table.

Whenever necessary the struts on this tripod may be disconnected individually and the tripod set up according to given requirements.







DELUXE PROFESSIONAL PANHEAD



LEVELLING HEAD

marvellous.




HEAVY-DUTY DELUXE BALL HEAD 1 lb 15 ozs.


No camera without the perfect designed LINHOF-Precision Tripod! Make sure always that your tripod bears the LINHOF trade mark: only thus you purchase LINHOF quality and make use of the world-wide LINHOF Service



DELUXE GEARED DOLLY


5 LS 610 The DeLuxe Geared Dolly is utilized mainly in connection with the heavy LINHOF tripods. In order to adapt the tripods to the dolly the lea struts are disconnected. The feet of the tripod are held by spring clamps. The dolly itself can be raised or lowered by a crank handle which is self-arresting in any required position. In the studio, in workshops and laboratories the DeLuxe Geared Dolly makes work considerably easier. Heavy cameras can be moved fast and easy from one position to another. For exposures the cas-







Accessories such as Geared Center posts, Extension Columns, Outrigger Adapters, Stereo Slides as well as a large assortment of Tripod Heads complete the LINHOF tripod system.




HEAVY-DUTY DELUXE BALL HEAD

5 LS 649

The new Heavy-Duty DeLuxe Ball Head has been improved in style and design. With its base it can be placed into differently wide mounts of tripods, extension columns or the geared center post. It can be used with all cameras up to 5 x 7 in. format and with DeLuxe Studio-, DeLuxe Twin-Shank- or Heavy-Duty Pro Tripods. Adjustable in any direction the horizontal and vertical adjustments can be separately locked.

Weight: 1 lb. 14 ozs.





KARDAN COLOR PAN/TILT HEAD 5 LS 866 The Kardan Color Pan/Tilt Head is espe-

The Kardan Color Pan/Tilt Head is especially designed for Kardan Color view cameras for use with Heavy-Duty tripods and the DeLuxe Camera Stand. Extremely rigid, easy in handling and rock-steady. The angle of tilting and the horizontal motions can be adjusted and locked separately. Weight: 4 lbs.



LINHOF tripod-heads

complete your equipement!

HEAVY-DUTY LEVELING PAN/TILT HEAD

518 668

Designed for heavy-duty tripods and the DeLuxe Camera Stand. The structural stability and perfectly smooth operation of this head meet even extreme requirements in movie and still photography. The quick-change mounting plate is screwed in the tri-



pod bushing of the camera and then inserted in the dove-tail fitting on the head. This is a matter of seconds only. A large locking lever holds the levelling device with the spirit level. Panorama scale and angle of tilt are adjusted and fixed separately. The central axis of the tilting head can be removed and inserted in the head from both sides, so that the handle with its ball joint can be used on the left and on the right. It guarantees best results with the movie camera. Weight: 8 lbs.

Apart from technical perfection and handling ease every piece of LINHOF equipment is a precision instrument beyond comparison in design and styling.


ADJUSTABLE SHOULDER BRACE

515 675

Mounted on the handle it facilitates exact directing of the camera. It is combined with the DeLuxe Professional Panhead or the Heavy-Duty Levelling Pan/Tilt Head. Very practical is a cable release inserted in the handle for the easiest possible operation of a movie or still camera.

Weight: 7 ozs.

(cable release 21/2 ozs.)



DELUXE PROFESSIONAL PANHEAD

5 LS 667

Especially designed for heavy movie and still cameras. Adjusting of the panning movements or tilts is done easily by sarge knurled knobs. Scales are provied for checking the angle of tilting and the horizontal turn. The handle on this model can also be roated through 360° and is fixed with its new ball joint in any required position. There is no need to remove the handle for transport. A cable release can, of course also be attached on or inserted in the handle.

Weight: 3 bs.

TRIPOD CASES

These cases can be delivered in adequate sizes for nearly all tripods. A tripod is a precision instrument and should be protected against dust and mechanical damage. Extend its life by carrying it in a proper tripod case. This makes carrying easier too.





SOLE US DISTRIBUTOR

KLING PHOTO CORPORATION

